

May 13, 2021

✔ BSE Limited

Department of Corporate Services, P. J. Towers, Dalal Street, Mumbai Samachar Marg, MUMBAI - 400 001.

National Stock Exchange of India Limited

Exchange Plaza, Bandra Kurla Complex, Bandra (East), MUMBAI - 400 051.

Dear Sirs,

Sub: Q4 FY2021 Investor Presentation.

Pursuant to Regulation 30(2) read with Schedule III Part A (15) of the SEBI (Listing Obligations and Disclosure Requirements) Regulations, 2015, enclosed is a copy of the Q4 FY2021 Investor Presentation.

Thanking you,

FOR LUPIN LIMITED

R. V. SATAM COMPANY SECRETARY (ACS-11973)

Encl-: a/a.

Registered Office: 3rd Floor, Kalpataru Inspire, Off W. E. Highway, Santacruz (East), Mumbai - 400 055 India. Tel: (91-22) 6640 2323.



Investor Presentation Q4 FY2021

May 13, 2021

Safe Harbor Statement



Materials and information provided during this presentation may contain 'forward-looking statements'. These statements are based on current expectations, forecasts and assumptions that are subject to risks and uncertainties which could cause actual outcomes and results to differ materially from these statements.

Risks and uncertainties include general industry and market conditions, and general domestic and international economic conditions such as interest rate and currency exchange fluctuations. Risks and uncertainties particularly apply with respect to product-related forward-looking statements. Product risks and uncertainties include, but are not limited to, technological advances and patents obtained by competitors. Challenges inherent in new product development, including completion of clinical trials; claims and concerns about product safety and efficacy; obtaining regulatory approvals; domestic and foreign healthcare reforms; trends toward managed care and healthcare cost containment; and governmental laws and regulations affecting domestic and foreign operations.

Also, for products that are approved, there are manufacturing and marketing risks and uncertainties, which include, but are not limited to, inability to build production capacity to meet demand, unavailability of raw materials, and failure to gain market acceptance.

You are cautioned not to place undue reliance on these forward-looking statements, which reflect our opinions only as of the date of this presentation.

The Company disclaims any intention or obligation to update or revise any forward-looking statements whether as a result of new information, future events, or otherwise.

Lupin – Awards and Accolades



- Vinita Gupta named among Most Powerful Women in Business in India #7 by Fortune India
- India Pharma Leader Award India Pharma 2020 and India Medical Device 2020 conference organized by FICCI and the Ministry of Chemicals and Fertilizers, GOI
- Lupin ranked No.1 in the Biotech and Pharma, and amongst Top 50 large organisations in the list of top 100 − Great Place to WorkTM for 2019-20
- Lupin awarded 'Masters of Risk in Pharma & Healthcare' category at India Risk Management

 Awards 7th Edition by CNBC-TV18
- Lupin named 'Best Researcher of the Year' at the ETHealthworld.com India Pharmaworld Awards
- LHWRF won Greentech CSR India Award
- Lupin's Ankleshwar Facility won the Gold Award American Society for Quality; Gold Award for Improvement Project in Manufacturing and Operation by CII, Gold Award at the National Award for Manufacturing Competitiveness Assessment conducted by International Research Institute of Management and Gold Award in 13th Cycle of QCI - D.L. Shah Quality Awards
- Lupin's Goa Facility won the Gold Category Award in 13th Cycle of QCI-D.L. Shah Quality Awards
- 3 sites rated 7 by ISRS (International Sustainability Rating System), the highest score in the pharmaceutical sector globally
- In house Tax Director of the year (Ramesh Khaitan) and In house Indirect Tax team of the year
 ITR Asia Tax Awards 2020
- Sreeji Gopinathan in CIO Power List 2020 RPA Icon from Core media
- Won 5 INDIASTAR Awards for Excellence in Packaging 2020



MSKESSON









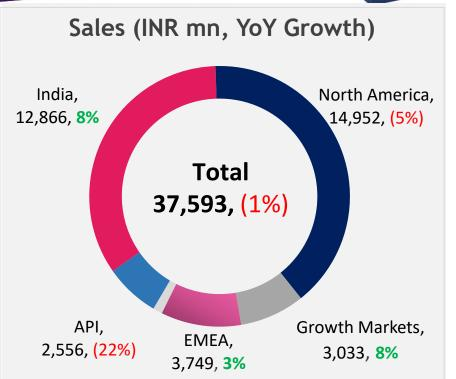




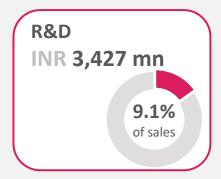


Q4 FY2021 Snapshot











Mr. Nilesh.D.Gupta *Managing Director*Lupin Limited

"We are happy that the journey to sustain margin improvement continues, despite a challenging environment. On the back of a strong ramp-up of inline products meaningful new product launches, we are confident of a growth trajectory continued margin expansion. Ensuring the safety of our while employees maintaining business continuity is a key priority at this time."

Important developments

Commercial

- Sequential uptake in US generics business driven by Albuterol and new launches, amidst demand disruption in seasonal products
- Levothyroxine ramped up to 18.7% market share
- Expanded our Women's Health product portfolio in Canada through partnership with Endoceutics, to commercialize Intrarosa in Canada
- India Entered a consortium for enhancing digital infrastructure, benefiting all stakeholders and furthering NDHM vision, while enabling access to genuine medicines and enhanced experience to patients

Pipeline

- 1st BLA filed with the USFDA
- Filed 9 ANDAs, received 6 ANDA approvals during Q4

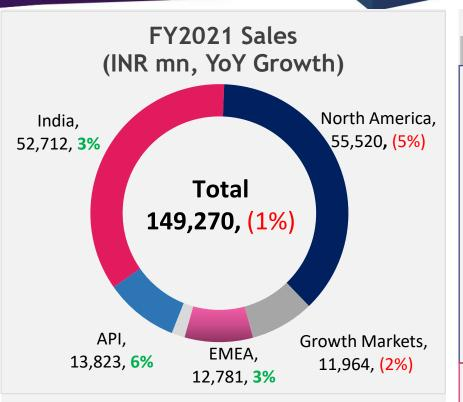
Regulatory

Global Quality Action Plan underway

1. Before Fx & Other Income 2. IQVIA – Gx market share

FY2021 Highlights









Important developments

Commercial

- COVID Response: Delivered our mission of Ensuring the health and well-being of our people while maintaining our supply of life-saving medicines
- Inhalation and Biosimilar launches at scale
- Successfully launched our 1st inhalation product, gProAir HFA (Albuterol sulfate) in the US
- Launched our 1st biosimilar Etanercept with commercial partner Mylan in the EU
- 15 launches in the US; 19 brands launched in India
- Signed distribution agreement in key EU territories for orphan drug Namuscla™
- EBITDA acceleration continued throughout FY21 led by new launches, cost optimization and restructuring activities

Pipeline

- 19 ANDA approvals and 15 filings with the US FDA
- Advanced Inhalation pipeline with 2 US filings and 3 EU/UK filings
- Biosimilar: 1st BLA filed with the USFDA, global trials initiated for another biosimilar candidate (ophthalmology)
- USFDA acceptance of supplemental New Drug Application (sNDA) for Solosec (secnidazole) to treat Trichomoniasis
- NamusclaTM Orphan Drug Designation granted by USFDA for treatment of myotonic disorder

Strategic Vision

Well Diversified Pharma Company



Integrated Global Quality Culture

Novel products

Committed to building robust specialty business

Complex Generics

Investing heavily in the development of high barrier therapeutics

arrier discrepended

Strong Generics
Foundation

Amongst the Top 10 generic companies in the World

US Generics

Growth driven by a diversified portfolio

Execution on high-value opportunities

North America Women's Health

Capability building and portfolio expansion

Global Inhalation

markets and beyond

Execution and scaling in our

Platform

NaMuscla Franchise

Geographic expansion and partnership

Novel Oncology Research Platform

Pipeline acceleration

Global Biosimilars Business

Launch execution, Portfolio expansion and Development

Global Long Acting and US Gx Injectables

Clinical execution and Scale

India Region Formulations

Achieving Top 3 by share

Build select adjacencies

Other Growth Markets

Self Sustenance, Growth and Operating Leverage

Commercial leverage through In-licensing, M&A and Partnerships

Highly scaled and efficient Research, Development and Operational capabilities

Material Progress on Growth Platforms





Accelerating Global Inhalation Portfolio delivery

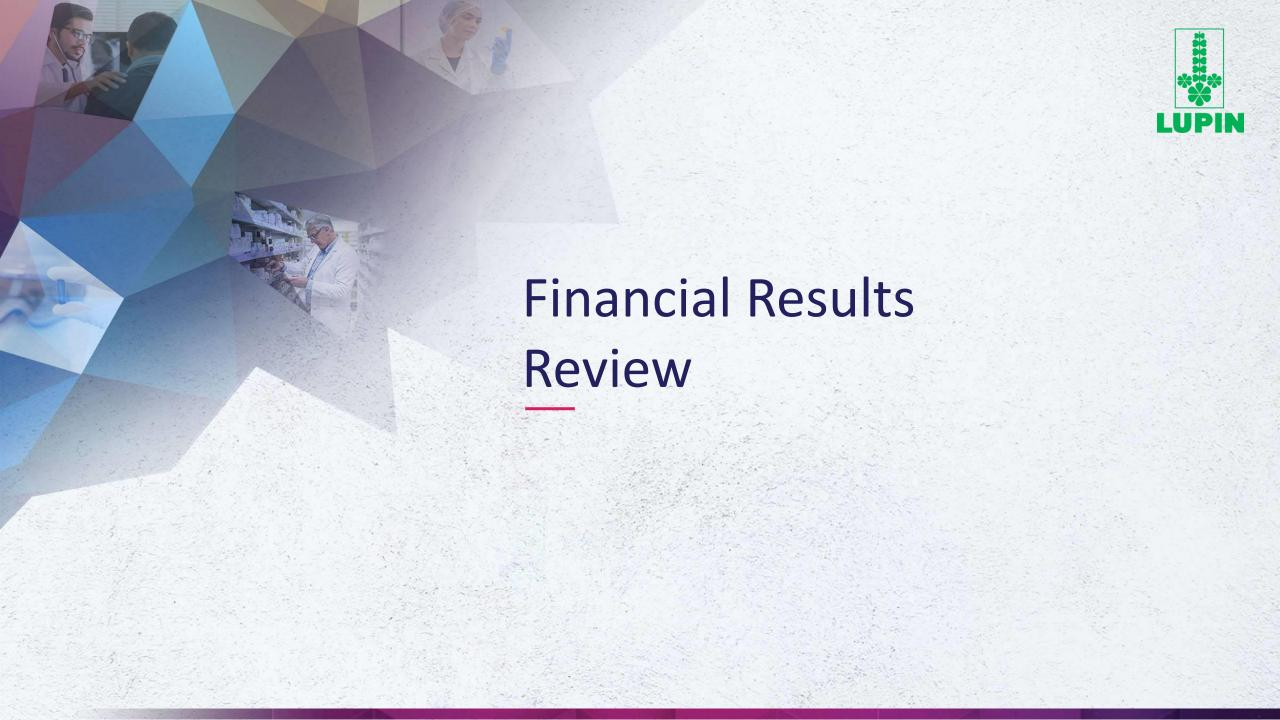


Robust suite of depot, liposomal, Peptide and Iron products in development





World-class R&D capabilities paired with evolving commercial capabilities



P&L Highlights – Q4 FY2021



Amount in INR mn	Q4 FY21	% of sales	Q3 FY21	% of sales	QoQ growth	Q4 FY20	% of sales	YoY growth
Net sales	37,593	100.0%	39,173	100.0%	(4.0%)	37,910	100.0%	(0.8%)
Other operating income	238		1,001			547		
Total revenue	37,831		40,174		(5.8%)	38,457		(1.6%)
Gross profit (excl. other operating income)	24,417	65.0%	25,423	64.9%	(4.0%)	23,860	62.9%	2.3%
EBITDA (before Fx & Other Income)	7,075	18.8%	8,064	20.6%	(12.3%)	5,237	13.8%	<i>35.1%</i>
PBT before exceptional item	5,182	13.8%	5,247	13.4%	(1.2%)	4,123	10.9%	<i>25.7%</i>
Exceptional item ¹	-		-		-	(831)1		NA
PBT after exceptional item	5,182	13.8%	5,247	13.4%	(1.2%)	4,954	13.1%	4.6%
Profit after Tax	4,642	12.3%	4,412	11.3%	5.2%	3,903	10.3%	18.9%
Profit/(Loss) for the period	4,604	12.2%	4,383	11.2%	5.0%	3,896	10.3%	18.2%

P&L Highlights - FY2021



Amount in INR mn	FY21	% of sales	FY20	% of sales	YoY growth
Net sales	149,270	100.0%	151,428	100.0%	(1.4%)
Other operating income	2,360		2,320		
Total revenue	151,630		153,748		(1.4%)
Gross profit (excl. other operating income)	95,648	64.1%	97,122	64.1%	(1.5%)
EBITDA (before Fx & Other Income)	26,578	17.8%	23,633	15.6%	12.5%
PBT before exceptional item	16,751	11.2%	15,054	9.9%	11.3%
Exceptional item ¹	-		7,521		NA
PBT after exceptional item	16,751	11.2%	7,533	5.0%	NA
Profit after Tax	12,266	8.2%	(4,038)	(2.7%)	NA
Net Profit from continuing operations	12,165	8.1%	(3,995)	(2.6%)	NA
Profit/(Loss) from discontinued operations	0	NA	1,301	0.9%	NA
Profit/(Loss) for the period	12,165	8.1%	(2,694)	(1.8%)	NA

North America

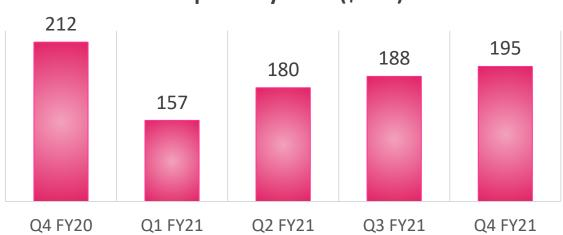


Q4FY21				
YoY	QoQ			
5.3%	3.7%			



Continuing the momentum

US quarterly sales (\$ mn)



US Generics: Established Leader

3rd

149

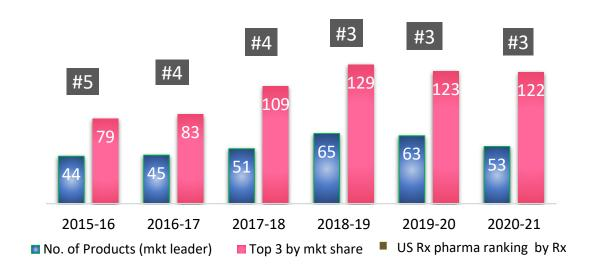
201

Largest in the US (by prescriptions¹)

Filings pending approval (cumulative)

DMF filings (cumulative)

Consolidating our position in the US¹



- US generic revenues continued to witnessed sequential uptake driven by Albuterol and new launches; non –existent sales from flu season products
- Continued focus on new launches, and maximize uptake of Albuterol
- 45 FTF's incl. 16 exclusive FTF await USFDA approval

Note:

1. IQVIA Mar-21

India



Q4FY21				
YoY	QoQ			
7.9%	1 5.9%			



India business continues to be robust

India quarterly Sales (INR bn)



Strong portfolio

RRANDS

2 brands in Top 100

11 brands in Top 300

DRAINDS	RAINK (IVIAI IVIAI ZI)				
GLUCONORM-G	33				
HUMINSULIN	79				
BUDAMATE	110				
GIBTULIO	145				
CIDMUS	164				
ONDERO	178				
TONACT	191				
IVABRAD	239				
RABLET – D	271				
AJADUO	273				
ONDERO MET	299				

RANK (MAT Mar'21)

Leadership across cardiac, diabetes, and respiratory

	5 Year (CAGR %	Lupin Rank ¹		
Therapy	Market	Lupin	MAT Mar-16	MAT Mar-21	
Acute	7%	4%	13	15	
Chronic	11%	14%	5	4	
Cardiac	10%	12%	3	3	
Anti-diabetics	13%	21%	5	3	
Respiratory	7%	12%	3	2	

- 6th rank in the IPM¹; 65% Chronic contribution
- For Lupin, Cardiac, GI, VMS and Gynae witnessed double digit growth in Q4; For FY21, Lupin's Cardiac, Anti-Diabetic and CNS therapeutic segments registered double digit growth
- 1 CNS brand and 1 Urology brand launched in Q4; 19 brands launched in FY21 across Cardiac, Anti diabetic, Respiratory, Immunomodulator therapeutic segments
- ~7,700 domestic sales force strength

Note:

1. IQVIA Mar-21 * Branded Formulations

Other Markets



Developed

EU5

Germany: EUR 5.4 mn sales in Q4 FY21

- EUR 29.2 mn sales in FY21
- ARVs, Inhalation and CNS are the key focus therapeutic segments

Australia

- 4th largest generics player²
- Growth of 14% against reference market growth of 7%²

Emerging markets

South Africa

- 4th largest Rx generics player³; Market leader in CVS space
- ZAR 431 mn sales in Q4 FY21 (up 15% YoY); ZAR 1,295 mn in FY21 (up 6% YoY)

Brazil

- BRL 59 mn sales in Q4 FY21 (up 59% YoY); BRL 239 mn sales in FY21 (up 35% YoY)
- Outperformed market growth across the generics and OTC segment

Mexico

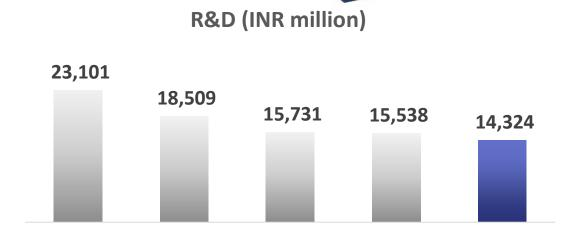
- MXN 154 mn sales in Q4 FY21; MXN 621 mn sales in FY21
- Market Leader in Ophthalmology (#2 in units) with a national footprint

API + Global Institutional

- API revenues grew 6% YoY in FY21
- Continued leadership in anti-TB Institutional business

Key Financial Metrics

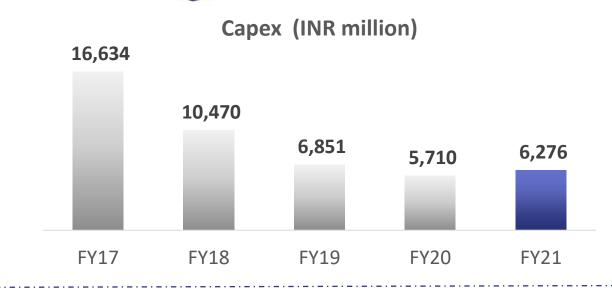


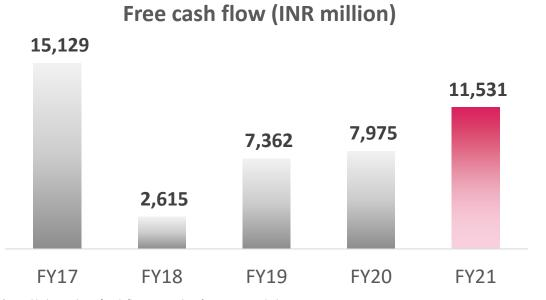



FY19

FY20

FY21





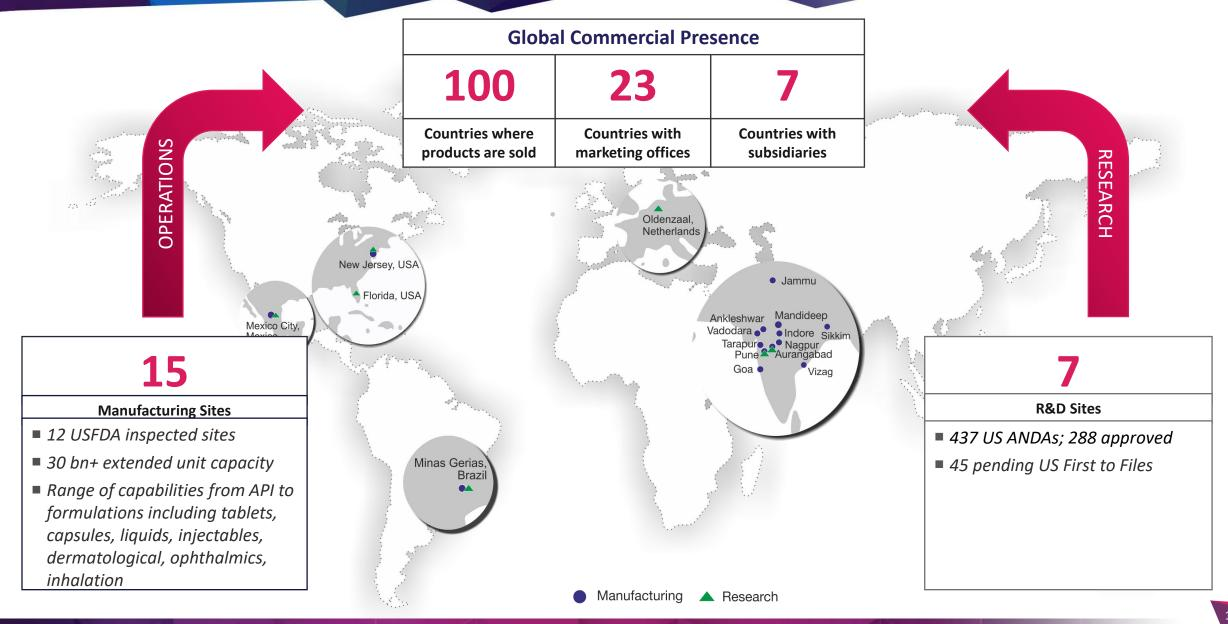


FY18

FY17

Manufacturing and R&D – Diverse Global Network







Thank you

Registered Office

Lupin Limited, 3rd Floor, Kalpataru Inspire, Off. Western Expressway Highway Santacruz (East), Mumbai 400 055, India.

Phone: +91 22 6640 2323 | Fax: +91 22 6640 2051





